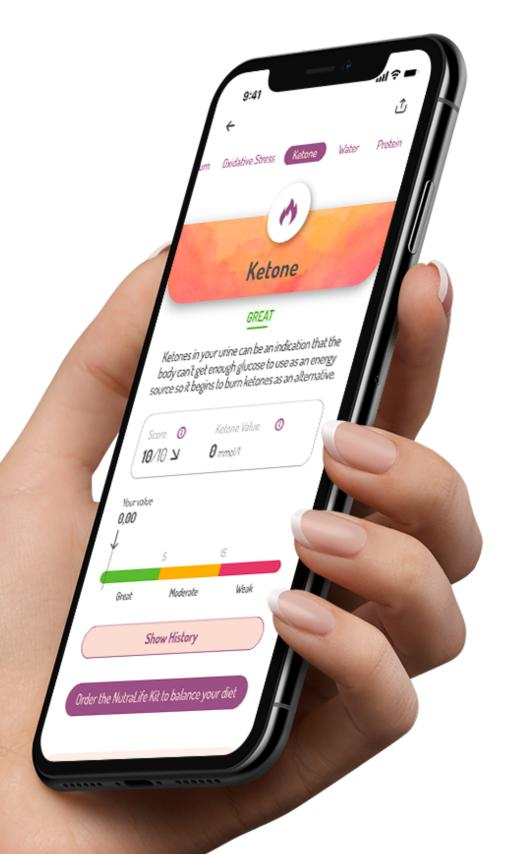
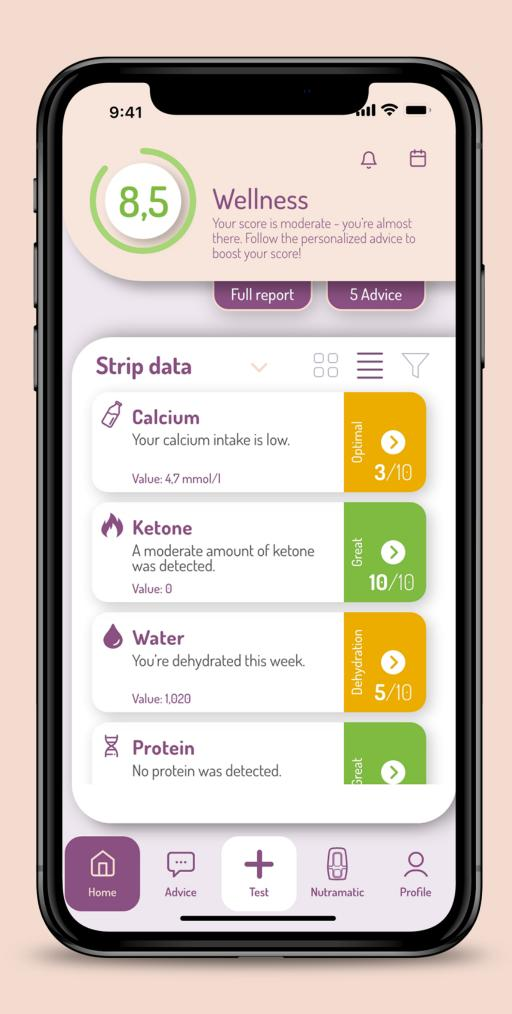


How can I update the NutraLife AITM App?







How can I update the NutraLife AITM App?

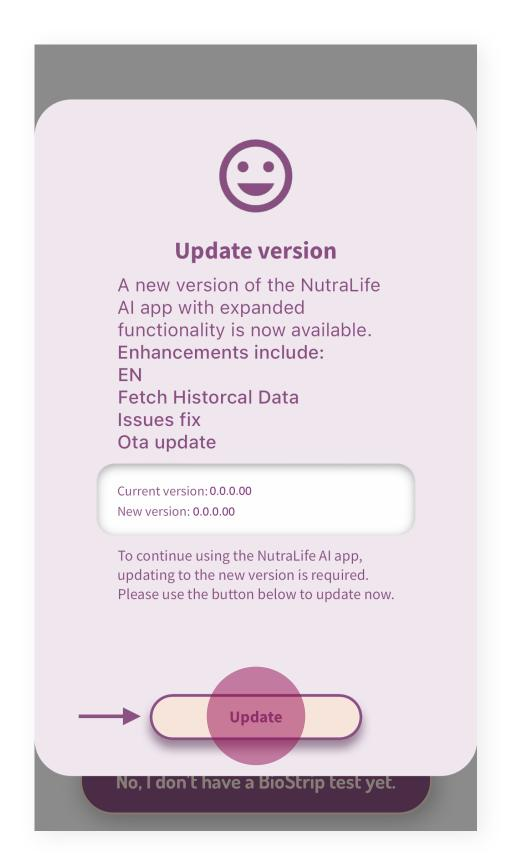
There are two different ways to update the NutraLife AI™ app: OTA (over-the-air) through the App or through the Store.

How can I update the NutraLife AI™ App?

To apply the OTA update through the App

- 1. Open the NutraLife Al App.
- 2. When the information box appears to invite you to update the App, just click on the "UPDATE" button, if visible.

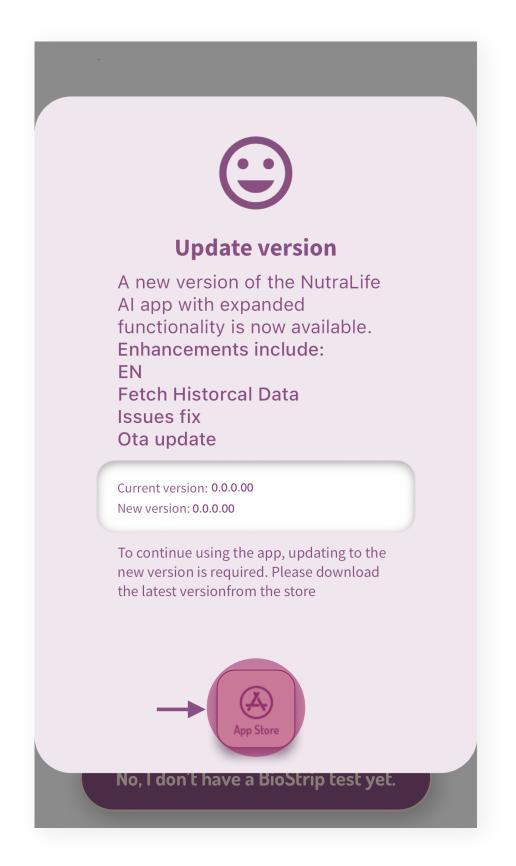
The upload will start in-App.



How can I update the NutraLife AI™ App? www.nutralife.ai

To update the app through the Store

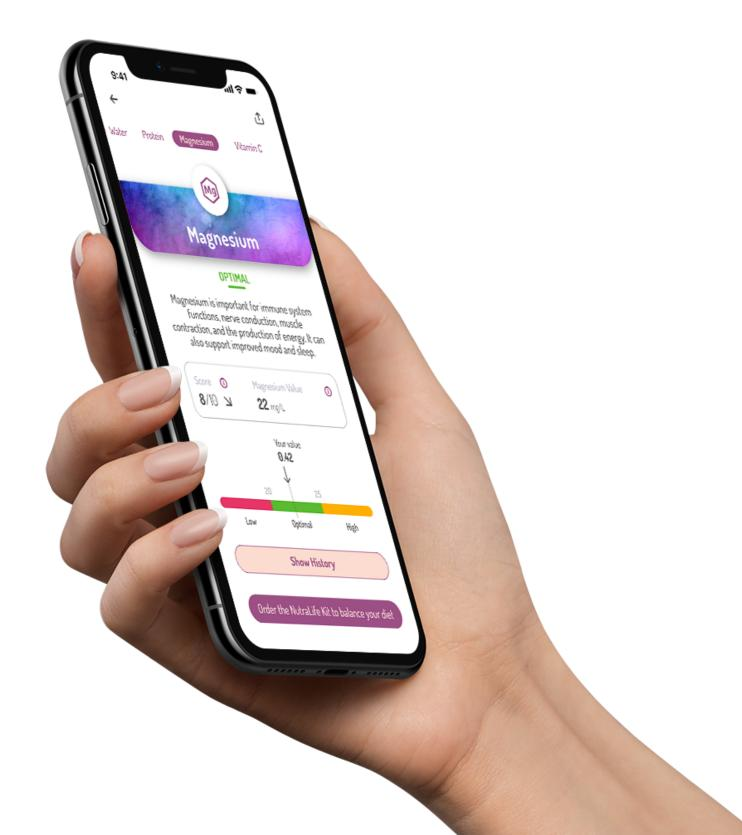
- 1. Open the NutraLife Al App.
- 2. When the information box appears to invite you to update the App, just select the **Store** option to be redirected to the **Apple Store** or **Google Play Store** to download the updated App.



How can I update the NutraLife AI™ App?

Please note:

- For **Huawei** device users, please download the new version of the App here. Once you have this new version, the OTA feature will apply to future updates.
- Upon completion of the download you will be able to login or browse the App. If you have any problems downloading the update, please contact our Support Team.



Do you need more info?

Empower yourself today by visiting the NutraLife™ section of Helo Info Center. Unlock the secrets to a healthier lifestyle with articles, tutorials, and tips to well-being with NutraLife™ and BioStrip™.

Your journey towards optimal health begins here. Click below to explore a world of wellness!

<u>Visit NutraLife™ Info Center</u>



